pp. 104-119

Memoranda in Greece and their Impact on Public Employees' Earnings: Payroll Data from a Greek Public University

Submitted 11/10/21, 1st revision 13/11/21, 2nd revision 28/11/21, accepted 23/12/21

Konstantinos Spinthiropoulos¹, Efthymia Tsiatsiou², Alexandros Garefalakis³, Georgios Chaitidis⁴, Eirini Stavropoulou⁵

Abstract:

Purpose: The aim of this article is to present a case series reviewing the reforms that have affected the public employees' incomes during the Greek financial crisis.

Design/Methodology/Approach: First, we conducted a literature review in Scopus. We also searched primary sources, such as Government Newspapers, Bank of Greece Governor Reports, Enhanced Surveillance Reports, Economic and Financial Affairs, European Union, Eurostat, ELSTAT (Greek Statistical Authority), books, financial journals, and Publications. We performed our search using the word "Memoranda".

Findings: We found that "Memoranda" had a significant impact on the employees' income, who worked in the educational sector, in fact at Greek Public Universities. Eventually, it is observed that the more significant changes in payments took place in 2012 when the most vulnerable educational categories of the employees with the less academic qualifications, as well as the unskilled staff, were affected the most. Although the "cruel" decade of the financial crisis in Greece is over, many problems remain.

Practical Implications: This study was conducted using a sample method, the random selection of the employees in a Greek Public University, whose characteristics are their degree from a university institution, technological institution, high school, and primary school.

Originality/Value: Through that random selection of University's employees, the salary data of these officials paid through the single payroll based on specific income policies implemented during the financial crisis were presented.

Keywords: Governance, Financial Crisis, Public Sector, Payroll taxes, Memoranda, VAT.

JEL Classification: F53, F55.

Research type: Research article.

¹University of West Macedonia, Department of Management Science & Technology.

²University of West Macedonia, Department of Management Science & Technology.

³Hellenic Mediterranean University, Department of Business Administration and Tourism; <u>agarefalakis@hmu.gr</u>;

⁴University Western Macedonia, Department of Procurement and Estates Management.

⁵University of West Macedonia, Department of Management Science & Technology.

1. Introduction

From the mid-1990s until 2008, Greece's financial growth was important no matter which Government held office. The increase of resources and cheap labor market, the rise of the developing markets, and the global economic growth, which reinforced tourism and maritime trading, resulted in its financial growth. The indices of economic development were above the EU average, cultivating a climate of high expectations and complacency (Kazakos, 2013).

Since "metapolitism," the successive Greek governments failed to exploit the national and European resources available to revitalize the productive structures and increase comparative advantages. On the contrary, they had been contenting with a status quo of widespread political corruption and unproductive investments resulting in the decline of the country's economic competitiveness, a soaring public deficit, and the continuous increase of public debt (Greek Association of Political Economy, 2011). Consequently, since 2008, Greece has faced severe economic problems when the global financial crisis peaked. Greece entered the situation while having an overblown public sector concerning employees and salaries.

In 2009, the public employee of the public sector's payroll costs was valued at threequarters of the public sector's overall primary expenditure (European Commission, 2010). From 2000 to 2008, the General Government's public sector's salaries increased by 27.480 million Euros, namely to 11,4% of GDP only when it increased by 74%. In 2009, the increasing trajectory of public sector salaries reached 7.5%, which amounted to 29.460 million Euros, 12.4% of the GDP (European Commission, 2010).

Therefore, a chronic issue emerged, which was frequently reflected in the Greek society, the payroll cost of public employees. Public employees were considered responsible for this over-indebtedness of the country, not only because of their large number but also due to the disproportionately high payroll cost. However, the International Labor Organization (ILO) refuted the sizeable public sector's image and its contribution to the overall employment by pointing out that public employees' costs deviate from the EU of the15 member states by 1,3% percentage points of GDP. The same perception was displayed in the General Government's payroll costs because its public costs were below the average of the Europeans States (Laskos and Tsakalotos, 2012).

The public sector was such a bone of contention because its malfunctions and problems undermined its developmental role. These malfunctions have resulted from the lack of meritocracy and opacity and the lack of accountability on the public employees' acts or omissions (Tsambra, 2014). Many famous economists mentioned the importance of handling the problems, which have caused negative consequences in the Greek economy. For instance, the Bank of Greece Governor pointed out the urgent need for reforms in the public sector. In his opinion, that was necessary for handling fiscal problems because the deficits and Greece's debt must be ultimately

controlled (Provopoulos, 2008). It is known that the public debt has been reduced significantly through fiscal consolidation by creating budgetary stability and by taking structural measures which were aimed at curbing expenditures and creating primary surpluses (Liargovas, Economidis, Roumeliotis, Sahinidis, and Hionis, 2014). That can be achieved in general by reducing expenses and specific categories of spending, such as staff expenditures, which have the most critical role in the public costs (Bank of Greece, 2009).

Under that information, the public sector was indeed responsible for many plights Greece had to face. The tuning interventions in the public employees' payroll were inevitable. That caused many changes to the wage-setting system because wage developments influence macroeconomic performance. An empirical analysis had revealed that significant changes in the wages of the public sector could influence the salaries of the private sector because a percentage change in the salaries of the public sector has a long-term effect. That fact substantiates up to 40.5% of the wages' fickleness of the private sector. In comparison, a percentage change in the public sector's fluctuation (Adam, 2020).

The minimization of the negative consequences of the Greek economy of the global financial crisis was deemed urgent. It was considered a chance for drastic reforms and for the application of support programs for combating it. Thus, many reforms included the consolidation of the public sector with interventions in public sector employees' income policy, and all this with Memoranda.

Consequently, we can realize that in the last decade, the economic disturbance created in the international financial markets and the developments in the global financial status quo have influenced the Greek economy and the financial gains of the Greek people. In recent years, the salaries' adjustment through the curbing of incomes increases and salaries' reduction has significantly led to a high unemployment rate and the adjustment in external deficits (European Commission, 2017). This current study aims to contribute by presenting a case series and reviewing the reforms, which have transformed the incomes of the public sector's public employees in the period of the Greek crisis.

2. Research Methodology

First, we conducted a literature review in Scopus. We also searched primary sources, such as Government Newspapers, Bank of Greece Governor Reports, Enhanced Surveillance Reports, Economic and Financial Affairs, European Union, Euro-stat, ELSTAT (Greek Statistical Authority), books, financial journals, Publications, and Postgraduate dissertations. We performed our search using the following keywords in various combinations: Memoranda; Memorandum; financial crisis, economic adjustment program, public sector, payroll. Also, we collected payroll data from the office of a Greek Public University.

3. Literature Review

3.1 The 1st Memorandum of Economic and Financial Policy

The reforms' structural characteristics became evident in every form of memoranda's interventions, generally at modulating changes in the working life and particularly at public employees' salaries. In law 3845/2010, Annex III has included reforms of the first Memorandum because Eurozone and the International Monetary Fund took measures to support Greece's economy by reducing the deficit by more than 2% of GDP (European Commission, 2010).

Reforms based on three main axes, which start on 03/2010 and end on 03/2012 (European Council of the European Union, 2018):

- The reinstatement of the country's fiscal stability and debt viability includes revitalizing the public administration.
- Greek economy's improvement and competitiveness, so that the labor market and the competition of the open market will be amplified by promoting the investments and exports, and
- The Greek financial system's stabilization is because fiscal arrangements are included for the financial-economic sector (Greece: Memorandum of Understanding on Specific Economic Policy Conditionality, 2010).

The first Memorandum measures aimed primarily at revitalizing the public administration by implementing a simplified system, which would manage the personnel and the salaries. The primary purpose was to reduce the public sector's payroll expenses by restricting public bodies' recruitments (Law 3899, 2010) and the private sector's salaries' flexibility (Law 3845, 2010). It also included the creation and the cooperation of the Single Payment Authority to define the financial gains, the size, and the employment in the public sector. The aim was not to reduce payroll expenses but to improve transparency in the public sector (Katsikas *et al.*, 2018). SPA's creation was proved crucial for managing human resources and its costs because SPA constituted an essential link between human resources policy and fiscal policy. After its establishment, any salaries except SPA were considered invalid and illegal (Law 3845, 2010).

According to the Ministry of Finance, the allowances' curtailment by 10% was equal to the average reduction by 4% of the salaries in nominal terms. Eventually, due to the curtailment of subsidies by 12%, the average decrease in the monthly wages was calculated at 3.9% (Bank of Greece, 2010). The public sector's income policy was announced with the law 3833/ 03-03-2010, which aimed to reduce public employees' average gross earnings by 6.9% and the actual average earnings by approximately 9.5% (Bank of Greece, 2010).

From 01/01/2011, there was a reduction introduced in all employees' earnings without exception by 10%, and the earnings wholesale must not be over 4.000 euro monthly

(Law 3899, 2010). The allowance of a gross amount of 1.000 euro had replaced the Christmas and Easter "gift" (13th and 14th payment) and the vacation allowance to the employees whose financial gains were up to 3000 euro (Law 3845, 2010).

The approaches made in the unit labor costs were based on the law's regulations 3833/2010 and 3845/2010, which were affiliated with the cuts to benefits and the freeze in developing the public sector's wages. The lowest expenditure of salaries by 4% had been caused due to the strict remuneration policy of 2010 (Bank of Greece, 2011). That happened because zero growth of wages extended through Law 3899/2010 in the whole public sector in 2011 and after. In the same period, attributable to the law 3979/2011, the working hours were increased in the public sector instead of 37,7 hours to 40 hours. Consequently, it was estimated that the decline in the public employees' purchasing power reached lower levels since 2003. As a result, the overall average decrease of the economy has been at lower levels since 2006 (Bank of Greece, 2011).

The aim of the institutionalization of the single salary in 2011 was not only to achieve the rationality of the payments and allowances between the public sector and the new reviewing system of employees' development but also to abolish the organic positions, to adopt the pre-retirement availability and to create employment's reserve for the first time in the public sector (Law 4024, 2011).

3.2 The 2nd Memorandum of Economic and Financial Policy

Greece had to face a continuous economic downturn, which meant that in 2012 there was an urgent need for a second memorandum with additional reforms that would be oriented in the exact directions and implemented during the period 2013-2014 (Bank of Greece, 2013).

The second Memorandum was the continuation of the three principal axes that were mentioned in the first Memorandum. Mostly it pointed out the progress, the quantitative and qualitative characteristics:

reduction of the minimum basic salary by 22% from 751 to 586 euro and in decline by 32% at the newly hired employees:

- the abolition of sectoral agreements by replacing them with individual or operational agreements,
- abrogation of permanence in PUO,
- opening of closed professions,
- the abolition of tax exemption, low taxes' rate on the islands, and the removal of tax offices merger,
- the closedown of worker's housing and home organizations,
- reductions in the allowance and retirement benefits and generally in the operational expenditure of the state (European Commission, 2012),

- the abolition of specialties, branches, and secondary's education staff (Law 4093, 2012),
- transfer of employees with mobility throughout the public sector (Law 4093, 2012) individuals' income tax regulation (Law 4172, 2013).

During the period 2012-2013, the salaries' reduction of the public sector was influenced by significant legislative interventions affiliated with the salaries' level and the institutional ambit, in which they were set out. In 2012, the remuneration expenditure was decreased by 8,6% (Bank of Greece, 2013: 150). The law 4038/2012 included terms of the second Memorandum, as they had been brought in urgent regulations associated with implementing the medium-term framework budgetary strategy 03/2012-06/2015 (European Council of the European Union). According to Law 4046/2012, the procurement plans of financial facilitation were approved by the European Financial Stability Fund, the Hellenic Republic, the Bank of Greece, and the Draft Memorandum. The public employees serving the local Government were also included in the Single Payment Authority (Law 4046, 2012).

In the ambit of the second Memorandum, a multibill was drafted, including the medium-term Fiscal Adjustment 2013-2016 (Law 4093, 2012). It contained significant interventions for the fiscal consolidation, which included the restriction of salaries expenditure through the abolition of vacation and holiday allowances, the restriction of the cost of outstanding wages, the adoption of income criteria for the provision of specific wages, the facilitation of dismissals and the increase in the retirement age. All these interventions aimed to improve the labor market (Bank of Greece, 2013). The Law 4093/2012 included reforms of the third Memorandum, as the Medium-Term Fiscal Strategy Ambit contained the period 2013-2016. It was pointed out the implementation of the new measures for the salaries cuts in the public sector.

3.3 The 3rd Memorandum of Economic and Financial Policy

The third Memorandum was the continuation of the first and second programs, aiming to support Greece's economy. The third Memorandum was signed on 19/08/2015, and its terms are included in Law 4336/2015 with reforms of integration policies until 20/08/2018.

It includes pension provisions of the draft Financial Aid convention from the European Stability Mechanism and arrangements for implementing the Financing Agreement. Although the third Memorandum has many similarities with the previous memoranda, it was based on four main axes:

- achievement of the primary surplus 3.5% of G.D.P. in 2018, substituting the country's fiscal sustainability,
- insurance of the financial stability with the recapitalization of banks and the handling of the non-performing loans,

- reforms affiliated with the labor market aiming to improve employment, development, and competitiveness,
- fighting against corruption by modernizing the public sector through the State's administrative reform (General Secretariat of the Council, 2019).

To sum up, the new arrangements mention:

- reduction of expenditure of the Mobil public employees (article 1-14)
- improvement of the mobility and the modernization of recruitments (article 5.1 par. 2),
- abolition of the Christmas, Easter, and vacation allowances for public employees, civilians, Armed Forces, and the Security Forces members,
- reduction by 50% in the payroll expenses of high-rank officials serving the local Government and state-operated legal entities of private and public law,
- abolition of the compensations of people participated in the meetings of regional councils, in the economic committees of Municipalities and other municipal councils, and in the administrative committees of article 164 in the Law 3852/2010,
- the reduction by 20% of the remuneration, representations' expenses, and all kinds of income of high-rank officials serving the local Government and stateoperated legal entities of private and public law,
- new reduction of the basic salary of the General Secretaries of Ministries and Decentralized Administration,
- abolition of the salaries increases in public employees who have in-service training leave. Regarding abroad, only the basic salary was taken into account for the calculation of the increment,
- the provisions of the second chapter of Law 4024/2011, in which are mentioned the single grade-salary and the Legal entities under public and private law, which belong to the State or Legal Entity of Public Law or Local Government Organizations,
- in the provisions' prorogation until 31 of December 2016 of article 19 of Law 4024/2011, in which are mentioned the need of incentive in to order to goals to be achieved as well as the financial goals,
- in the abolition of the allowances that are based on the years of the professional experience of the public attorneys, Legal Entity of Public Law and Local Authorities, which provide services on a permanent and periodic paid basis.

Several multi-bills were voted in the context of the 3rd Memorandum through Law 4336/2015, Law 4387/2016, and Law 4389/201. These bills included:

- cuts in main and auxiliary retirement benefits caused by the increases in health care contributions,
- reduction in the pension affiliated with disabled people at least 25% and,
- decrease in the minimum pension from 486 to 345.

The multi-bills contain significant interventions, whose aim was to achieve the fiscal consolidation through the abolition of Pensioners Social Solidarity Benefits the increase of Payroll Tax (F.M.Y.), Value-Added Tax and the restriction of the lump sum of public employees. An improvement in Greece's economy could be achieved by the imposition of additional austerity measures, such as reducing salaries and others in case of the non-achievement of budgetary goals.

To sum up, it becomes evident that all the reforms mentioned previously have similarities to their purpose and content, except from the timetable for the implementation and their connection with the fiscal impact on the measures (Spanou, 2018).

4. Case-Series: The Impact of Memoranda

The ascertainment that memoranda impacted the incomes of a specific category of employees resulted from a study conducted by studying memoranda's effect during the period 2008-2019 on the payment of public employees of the single salary who work in the University.

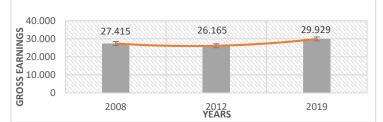
The study focused on public employees, paid during that period with a single salary at the University. This study's sample was determined with a random selection of the public employees, who would have thought specific characteristics such as the educational category. The sample size was determined in each academic category according to the features of thousands of public sector employees. The sample data were selected from the University's sample unit, the payroll department of the financial service. The data refer to the characteristics of the educational categories of employees, such as:

- to an employee, who received a university education in 2008, married with two children, the working environment is in an impoverished area and holds a position of responsibility and with no child in 2019 since their adulthood,
- to an employee, who received technological education during 2008, married with two children, the working environment is in an impoverished area and holds a position of responsibility and with no child in 2019 since the first child's adulthood,
- to an employee, who received secondary education in 2008, married with two children, working environment located in an impoverished area, and holds a position of responsibility and without any child in 2019 due to his adulthood,
- to an employee, who received compulsory education with two, three, and four kids, his working environment is in an impoverished area, with no child in 2019 due to his adulthood.

The income policies mentioned above include reforms, which were put into effect because of the financial crisis. They were implemented in chronological order and caused changes, which are apparent in the following Figure 1. It presents the pay charts of public employees following the data received from the Greek Public

University payroll department, Per educational category (University institution, Technological institution, High school education, Primary school education).

Figure 1. Gross earning per year, University institution



Note: (For the year 2008: Law 3205/2003, Government Gazzette (G.G.) 297 / A '/01-01-04, Law 3554/2007, GG80 / A' / 16-4-2007, Income policy of the year 2008 based on a document no. Prot.2 / 36028/0022 / 13-05-2008 G.L.K.) and application from 01/01/2008; for the year 2012: the adopted remuneration policy that entered into force through the first uniform salary network L.4021 / 2011, GG 218 / A '/ 03-10-2011, L.4024 / 2011, GG 226 / A' / 27 -10-2011 and implementation from 01/11/2011; for the year 2019: the last income policy that is valid until today based on Law 4354/2015, Government Gazette 176 / A.D. / 16-12-2015, Interpretive Circular no. patent 2/31029 / D.E.P. / 06-05-2016 and application from 01/01/2016 until today.) **Source:** Own creation.

Figure 1 shows the growth rate of an employee's gross salary expenditure working in the public sector. In the period 2008-2019, that rate has increased, but in 2012 showed a significant decrease. The data are related to an employee, who has a university education, is married, and had two children in 2008, but in 2019, there are no children due to adulthood. The working environment is in an impoverished area.

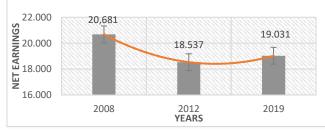


Figure 2. Net earnings per year, University institution

Note: The same as in Figure 1. Source: Own creation.

When comparing Figure 1 (gross earnings) with Figure 2 (net profits), whose data related to employees of the same category, it is observed that the net earnings follow a downward trend during the period 2008-2019 with a significant decline in 2012.

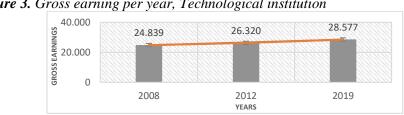
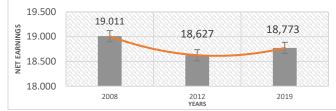


Figure 3. Gross earning per year, Technological institution

Figure 3 shows the growth rate of a public employee's gross salary expenditure that works in the public sector. In the period 2008-2019, that rate shows an increase. The data are related to an employee who has technological education and is married with two children in 2008, but in 2019 with one child due to adulthood. The working environment is in an impoverished area, and the employee holds a position of responsibility.

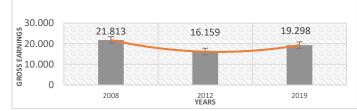
Figure 4. Net earnings per year, Technological institution



Note: The same as in Figure 1. Source: Own creation.

When comparing Figure 4 (gross earnings) with Figure 4 (net profits), whose data related to employees of the same category, it is observed that the net earnings follow a downward trend during the period 2008-2019 with a significant decline in 2012.

Table 5. Gross earning per year, High School



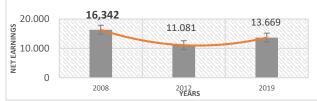
Note: The same as in Figure 1. Source: Own creation.

Figure 5 shows the decline in the gross salary expenditure of a public employee who works in the public sector. In 2008-2019, that rate followed a downward trend with a significant decrease in 2012. Data are related to an employee, who has a high school

Note: The same as in Figure 1. Source: Own creation.

education, married with two children in 2008, but in 2019 with no child due to adulthood. The working environment is in an impoverished area, and the employee holds a position of responsibility.

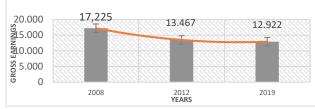
Figure 6. Net earnings per year, High School



Note: The same as in Figure 1. Source: Own creation.

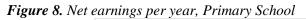
When comparing Figure 5 (gross earnings) with Figure 6 (net profits), whose data related to employees of the same category, it is observed that the net earnings follow a downward trend during the period 2008-2019 with a significant decline in 2012.

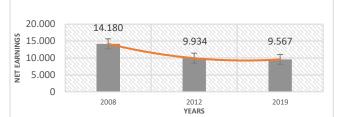
Figure 7. Gross earning per year, Primary School



Note: The same as in Figure 1. Source: Own creation.

Figure 7 shows the rate of decline in the gross salary expenditure of a public employee who works in the public sector. In the period 2008-2019, that rate follows a downward trend. Data are related to an employee, who has primary school education, was married with two, three, and four children in 2008, but in 2019, there is no child due to adulthood. The working environment is in an impoverished area.





Note: The same as in Figure 1. Source: Own creation.

When comparing Figure 7 (gross earnings) with Figure 8 (net profits), whose data related to employees of the same category, it is observed that the net earnings follow a downward trend during the period 2008-2019. By describing the salary data based on specific salary policies implemented during the financial crisis, we conclude that the gross earnings show an increase for the qualified educational staff (University, Technological).

However, the net earnings follow a downward trend. In comparison with that, we realize that the gross revenues follow a downward trend for the unskilled employees of the other educational categories (High school, Primary). At the same time, the net earnings show an increase in that period. Eventually, it is observed that the more significant changes in incomes took place in 2012 because then the most vulnerable educational categories of the employees with more minor academic qualifications and the unskilled staff were affected the most. The young employees were considered the most vulnerable groups of the population during the financial crisis because they were paid the minimum wage due to the income policies.

5. Conclusion

In the context of the political adjustment of the economic crisis, internals devaluation and the fiscal's consolidation were adopted bills of the Greek Government, based on the support programs-memoranda, signed between the International Monetary Fund (IMF), the European Union (EU), and the European Central Bank (ECB). During the period 2008-2019 have implemented a variety of reforms in the incomes of public employees, who were paid through the single payroll-these reforms aimed to save public resources as soon as possible through direct income cuts.

The essential legislative interventions of recent years that are responsible for the changes that were caused in the employees' working life and as well as in the income reforms of the public sector are the following: Law 3833/2010, Law 3899/2010, Law 3845/10, 3979/2011, Law 4038/2012, Law 4093/2012, Law 4046/2012, Law 4172/13, Law. 4336/15, Law.4387/16, and Law 4389/16. Based on those salary reforms implemented in Greece's public sector during the financial crisis, the income of the employees was affected by the single payroll, causing an internal devaluation due to the dramatic decrease in their salaries, namely at the level of wages of 2003. That fact created a domino effect on the economy because the massive reduction in employees' purchasing power caused the decline of consumption, severely hitting the domestic markets and companies. Consequently, the salaries' drops in the public sector had a direct impact on the private sector, restrictions of incomes, and as well as in the profits, because the changes in salaries of the public sector had severe aftermaths on the wages of the private sector.

This study was conducted using a sample method, the random selection of the employees in a Greek Public University, whose characteristics in the education belonged in the following categories: university institution, technological institution,

high school, and primary school. Overall, there are many public employees in the public sector, and each one belongs to one of these categories. Through that random selection of University's employees, the salary data of these officials paid through the single payroll based on specific income policies implemented during the financial crisis were presented. This study showed that the memoranda had a significant impact on the employees' income, who belonged in the educational categories mentioned above-officials of that Greek Public University, paid through the single payroll-during the financial crisis between 2008-2019. We conclude that the gross earnings increase the qualified educational staff (university, technological). However, the net earnings follow a downward trend for the qualified academic staff (university, technological). In comparison with that, we realize that the gross revenues follow a downward trend for the unskilled employees of the other educational categories (high school, primary).

At the same time, the net earnings show an increase in that period. Eventually, it is observed that the more significant changes in incomes took place in 2012 because then the most vulnerable educational categories of the employees with the less academic qualifications and the unskilled staff were affected the most. As we mentioned above, young employees are considered the most vulnerable population during the financial crisis because they were paid the minimum wage due to income policies. So, it is more than evident that changes in average salaries appear to be smaller in skilled workers than unskilled ones (European Central Bank, 2012).

It is essential to mention that the decrease in incomes has undermined economic activity by reducing governments' revenues, creating disincentives for investment, amplifying competitiveness, and achieving financial growth (Visvizi, 2012). On August 20 of 2018, the stability support programs (European Commission, 2018) were completed successfully by incorporating various legislative frameworks. Greece's governments needed eight years to face the financial crisis by adopting three financial support programs (memoranda) to achieve the elimination of the macroeconomic imbalances and the improvement of the competitiveness and the labor costs - apart from the fact that the country even today had not managed the financial stability (Mavridis, 2018).

Greece's public debt is still the highest in the Eurozone. Even if the implementation of the measures has been completed, the debt level is about to remain above 100% of GDP for several decades (Enhanced Surveillance Report, 2018). Although the "cruel" decade of the financial crisis in Greece is over, many problems are about to remain, requiring many years to be faced.

References:

Adam, A. 2020. Under economic adjustment programs, do private sector wages respond to changes in public wages and employment? Journal of Policy Modeling, 42(6), 1334-1351. http://doi.org/10.1016/j.jpolmod.2020.01.009.

116

- Bank of Greece. 2008. Speech by Governor G. Provopoulos on International Financial Crisis: Challenges for Economic Policy at an event of the Hellenic-British Chamber of Commerce. Retrieved from: https://www.bankofgreece.gr/enimerosi/grafeiotypoy/anazhthsh-enhmerwsewn/enhmerwseis?announcement=1639ae51-c502-4a80-b561-c98fdec7125d.
- Bank of Greece. 2009. Report of the Governor for the year 2008. Athens: Bank of Greece Banknote and Securities Printing Foundation.
- Bank of Greece. 2010. Report of the Governor for the Year 2009. Retrieved from: https://www.bankofgreece. gr/Publications/ekthdkth2009.pdf.
- Bank of Greece. 2011. Report of the Governor for the Year 2010. Retrieved from: https://www.bankofgreece.gr/Publications/ekthdkth2010.pdf.
- Bank of Greece. 2013. Report of the Governor for the Year 2012. Retrieved from: https://www.bankofgreece.gr/Publications/ekthdkth2012.pdf.
- Economic and Financial Affairs. 2020. Enhanced Surveillance Report-Greece, November 2020. Retrieved from:
- European Central Bank. 2012. Euro Area Labor Markets and the Crisis, Structural Issues Report. Retrieved from: https://www.ecb.europa.eu/pub/pdf/other/euroarealabourmarketsandthecrisis2012 10en.pdf.
- European Commission. 2010. The Economic Adjustment Program for Greece. Retrieved from:

https://ec.europa.eu/economy_finance/publications/occasional_paper/2010/pdf/oc p61_en.pdf.

- European Commission. 2017. Salary Developments and Salary Determination Systems. Retrieved from: https://ec.europa.eu/info/sites/info/files/file_import/europeansemester_thematic-factsheet_wage-developments-wage-setting-systems_el.pdf.
- European Commission. 2012. Second program for Greece. Retrieved from: https://ec.europa.eu/info/business-economy-euro/economic-and-fiscal-policycoordination/financial-assistance-eu/which-eu-countries-have-receivedassistance/financial-assistance-greece_en.
- European Commission. 2018. Enhanced Surveillance Report. Retrieved from: https://ec.europa.eu/info/sites/info/files/economy-finance/ip090_en.pdf.
- European Council of the European Union. 2018. Greece: the third economic adjustment program. Retrieved from: https://www.consilium.europa.eu/en/policies/financial-assistance-eurozone-members/greece-programme/.
- General Secretariat of the Council. 2019. Greece: the third economic adjustment programme [Online]. Brussel: General Secretariat of the Council. Retrieved from: https://www.consilium.europa.eu/en/policies/financial-assistance-eurozonemembers/greece-programme/.
- Government Gazette (Greece), 2011. FEK 226/A'/27-10-2011, Law 4024/2011, Pension arrangements, uniform payroll, employment reserve and other provisions implementing the medium-term fiscal strategy framework 2012-2015. (Online in Greek). Athens: State printing. Retrieved from:

http://www.et.gr/index.php/nomoi-proedrika-diatagmata.

Government Gazette (Greece). 2010. FEK 65/A'/06-05-2010, Law 3845/2010, Measures for the implementation of the support mechanism of the Greek economy by the Member States of the Eurozone and the International Monetary Fund. (Online in Greek). Athens: State printing. Retrieved from:

http://www.et.gr/index.php/nomoi-proedrika-diatagmata.

Government Gazette (Greece). 2012. FEK 222/A'/12-11-2012, Law 4093/2012. Approval of the Medium-Term Fiscal Strategy Framework 2013-2016 - Urgent Measures for the Implementation of Law 4046/2012 and the Medium-Term Fiscal Strategy Framework 2013-2016. [Online in Greek]. Athens: State printing. Retrieved from: http://www.et.gr/index.php/nomoi-proedrika-diatagmata.

Government Gazette (Greece). 2012. FEK 14/A'027-02-2012, Law 4038/2012, Urgent arrangements for the implementation of the medium-term fiscal strategy framework 2012-201. (Online in Greek). Athens: State printing. Retrieved from: http://www.et.gr/index.php/nomoi-proedrika-diatagmata.

Government Gazette (Greece). 2012. FEK 28/A'/14-02-2012, Law 4046/2012. Approval of the Draft Financial Facility Agreements between the European Financial Stability Facility (EFSF), the Hellenic Republic and the Bank of Greece, of the Draft Memorandum of Understanding between Hellenic Republic of the European Commission and the Bank of Greece and other urgent provisions for the reduction of public debt and the rescue of the national economy. (Online in Greek). Athens: State printing. Retrieved from: http://www.et.gr/index.php/nomoi-proedrikadiatagmata.

- Government Gazette (Greece). 2013. FEK 167/A'/23-0-2013, Law 4172/2013. Income taxation, urgent measures for the implementation of Law 4046/2012, Law 4093/2012 and Law 4127/2013 and other provisions. (Online in Greek). Athens: State printing. Retrieved from: http://www.et.gr/index.php/nomoi-proedrika-diatagmata.
- Government Gazette (Greece). 2015. FEK 94/A'/14-08-2015, Law 4336/2015. Pension provisions - Ratification of the Draft Financial Assistance Agreement by the European Stability Mechanism and arrangements for the implementation of the Financing Agreement. (Online in Greek). Athens: State printing. Retrieved from: http://www.et.gr/index.php/nomoi-proedrika-diatagmata.
- Government Gazette (Greece). 2016. FEK 85/A'/12-05-2016, Law 4387/2016. Unified Social Security System - Reform of the insurance - pension system -Arrangements for income tax and gambling and other provisions. (Online in Greek). Athens: State printing. Retrieved from: http://www.et.gr/index.php/nomoi-proedrika-diatagmata.
- Government Gazette (Greece). 2016. FEK 94/A'/27-05-2016, Law 4389/2016. Urgent provisions for the implementation of the Fiscal Objectives and Structural Reform Agreement and other provisions. (Online in Greek). Athens: State printing. Retrieved from: http://www.et.gr/index.php/nomoi-proedrika-diatagmata.
- Government Gazette Greece, (2011). FEK 138/A'/16-06-2011, Law 3979/2011, For egovernment and other provisions. (Online in Greek). Athens: State printing. Available at: http://www.et.gr/index.php/nomoi-proedrika-diatagmata.
- Government Gazette Greece. 2010. FEK 40/A'/15-03-2010, Law 3833/2010, Protecting the national economy Urgent measures to deal with the financial crisis. Athens: State printing. Retrieved from: http://www.et.gr/index.php/nomoi-proedrika-diatagmata.
- Government Gazette Greece. 2010. FEK 212/A'/17-12-2010, Law 3899/2010, Urgent measures for the implementation of the support program for the Greek economy. (Online in Greek). Athens: State printing. Retrieved from: http://www.et.gr/index.php/nomoi-proedrika-diatagmata.

118

Greece: Memorandum of Understanding on Specific Economic Policy Conditionality, 2010.
Retrieved from: https://crisisobs.gr/wp-
content/uploads/2013/03/Mou_03_05_20101.pdf.
Greek Association of Political Economy. 2011. Economic Crisis and Greece. Athens:
Gutenberg.
https://ec.europa.eu/info/business-economy-euro/economic-and-fiscal-policy-
coordination/financial-assistance-eu/ which-EU-countries-have-received-
assistance / financial-assistance-Greece_en # first-program-for-Greece.
Katsikas, D., Anastasakou, H., Nitsi, E., Petralias, A. 2018. Structural Reforms in Greece
during the Crisis: 2010-2014. Overview, Evaluation and Policy Proposals.
Kazakos, P. 2013. From imperfect modernization to crisis. Athens: Patakis Publications.
Laskos, C., Tsakalotos, E. 2013. Crucible of Resistance: Greece, the Eurozone and the World
Economic Crisis. United Kingdom: Pluto Press.
Liargovas, P., Economidis, N., Roumeliotis, F., Sahinidis D., and Hionis, D. 2014. The Debt
Solutions-Economic Chamber of Greece. Scientific Publication of the Economic
Chamber of Greece (Online). Retrieved from: https://www.oe-e.gr/wp-
content/uploads/2014/10/OEE_147_web-SITE.pdf.
Mavridis, S. 2018. Greece's economic and social transformation 2008-2017. Journal Scopus
Social Sciences. Retrieved from: https://www.mdpi.com/2076-0760/7/1/9.
Tsampra, C. 2014. The Greek Political Economy 2000-2010: From EMU to Support
Mechanism. Athens: Livanis.
Visvizi, A. 2012. The Crisis in Greece and the EU-IMF Rescue Package: Determinants and
Pitfalls. Retrieved from: https://doi.org/10.1556/aoecon.62.2012.1.3.
Xanthos, G., Zopounidis, C., Garefalakis, A. et al. 2020. Distinguish regional performance
with the use of shift-share analysis and MCDA methods: a gross value-added
perspective. Operational Research - An International Journal.
https://doi.org/10.1007/s12351-020-00582-6.
Zopounidis, C., Garefalakis, A., Lemonakis, C. and Passas, I. 2020. Environmental, social,
and corporate governance framework for corporate disclosure: a multicriteria
dimension analysis approach. Management Decision, 58(11), 2473-2496.
https://doi.org/10.1108/MD-10-2019-1341.